Powertek

Provisional Available Q1 2025


CWTUM-F CWTUMHF-F

A wide-band AC current probe with BNC output to connect to most types of oscilloscope or data acquisition devices.

The CWTUM-F (1.3mm thickness) and the electrostatically screened version, the CWTUMHF-F (1.7mm thickness), are an extension of the original CWT Ultra-mini range from PEM. The novel mechanical construction can reduce overall Rogowski coil size and thus the probes impact on the circuit under test. This simplifies measurements in densely



populated power electronic circuits.







Key Features

- Novel 'forked' construction with a coil length of 55mm.
- Wide operating temperature **-40°C to +125°C**.
- Current ratings from **60A pk** to **12kA pk**.
- Coil insulation **1.2kV pk**.
- Peak di/dt capability up to **100kA/µs**.
- Thin version **1.3mm** cross section diameter. HF (-3dB) 20MHz
- A shielded 'HF' version 1.7mm cross section diameter. Excellent voltage immunity

Excellent voltage immun HF (-3dB) 30MHz

Applications

- Switching current waveforms in power electronic circuits:
 - MOSFET or IGBT devices as small as TO-220, D²PAK and other SMT power devices.
 - Measuring power losses in semiconductor bond wires in power devices.
 - Monitoring currents in small inductors, capacitors, snubber circuits, etc.
- Measuring small AC currents in the presence of large DC currents (e.g. monitoring capacitor ripple).
- Power converter development and diagnostics.
- Measuring high frequency sinusoidal, pulsed or transient currents in power frequency to rf applications.

CWTUM-F (1.3mm thickness)

Model	Sensitivity (mV/A)	Peak Current (A)	Noise *¹ (mVp-p)	Droop (%/ms)	LF (-3dB) (Hz)	Peak di/dt (kA/µs)	HF (-3dB) Bandwidth*2 (MHz)
CWTUM-F/03	100	60	20	85	150	4.0	20
CWTUM-F/06	50	120	15	78	100	8.0	20
CWTUM-F/1	20	300	15	53	50	20	20
CWTUM-F/3	10	600	15	19	20	40	20
CWTUM-F/6	5.0	1.2k	15	9.3	10	80	20
CWTUM-F/15	2.0	3.0k	12	4.6	5.0	100	20
CWTUM-F/30	1.0	6.0k	12	2.4	2.6	100	20
CWTUM-F/60	0.5	12.0k	12	1.2	1.2	100	20

CWTUMHF-F (Shielded / High frequency version - 1.7mm thickness)

Model	Sensitivity (mV/A)	Peak Current (A)	Noise *¹ (m∨p-p)	Droop (%/ms)	LF (-3dB) (Hz)	Peak di/dt (kA/µs)	HF (-3dB) Bandwidth ^{*2} (MHz)
CWTUMHF-F/03	100	60	20	85	150	4.0	30
CWTUMHF-F/06	50	120	15	78	100	8.0	30
CWTUMHF-F/1	20	300	15	53	50	20	30
CWTUMHF-F/3	10	600	15	19	20	40	30
CWTUMHF-F/6	5.0	1.2k	15	9.3	10	80	30
CWTUMHF-F/15	2.0	3.0k	12	4.6	5.0	100	30
CWTUMHF-F/30	1.0	6.0k	12	2.4	2.6	100	30
CWTUMHF-F/60	0.5	12.0k	12	1.2	1.2	100	30

*1 'Noise' is the internally generated integrator noise, this is predominantly the same frequency as the LF (-3dB) bandwidth.

*2 The HF(-3dB) is specified for a 1m cable and 55mm coil, we can supply longer coils and cables on request.

di/dt ratings

These are 'Absolute maximum di/dt ratings' and values must not be exceeded.

Туре	Abs. Max. peak di/dt	Abs. Max. rms di/dt
CWTUM-F / CWTUMHF-F	100kA/µs	1.0kA/µs

Output

 \pm 6V pk corresponding to 'Peak Current' into \geq 100kΩ (recommended e.g. DC1MΩ oscilloscope). \pm 2V pk, Sensitivity is half the nominal value into 50Ω.

Accuracy

Calibrated to $\pm 0.2\%$ of reading with conductor central in the 'Ideal conductor position' area. Conductor positional variation in the 'Ideal conductor position' area (for a 5mm dia. conductor) is typically $\pm 1\%$ of reading. Linearity (with current magnitude) 0.05% of reading

DC offset

±3mV max. at 25°C

Temperature

Coil and cable -40°C to +125°C Integrator electronics 0°C to +40°C

Coil voltage

1.2kV pk Safe peak working voltage to earth. Rating established by a 3kV rms, 50Hz, 60 sec flash test.

Cable length

1m (length of cable from coil to electronics). Longer cables are available on request.

Coil length

55mm Longer coils are available on request.

Battery Options

- B Alkaline Batteries -- 4 x 1.5V AA alkaline batteries, 25 hour life. External power adaptor disconnects batteries and powers unit.
- **Rechargable Batteries --** 4 x 1.2V NiMH batteries, 10 hour life. External power adaptor trickle charges batteries and powers unit

External power adaptor available in US, EURO, UK & AUS versions as an optional extra.



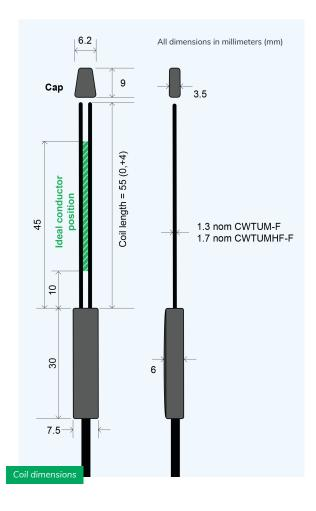
Example part codes

CWTUM-F/06/R/1/55

CWT Ultra-mini (F), peak current 60A, Rechargable batteries, 1m cable, 55mm coil.

CWTUM-F/6/B/1/55

CWT Ultra-mini (F), peak current 1200A, Alkaline batteries, 1m cable, 55mm coil.




Generating the part code

Battery Option

Cable Length (m)

Coil Length (mm)

1 Model



More detailed technical notes, dimensioned drawings, CAD files and quotation request for this product are available online.

Powertek

For UK sales, support, service and deliveries: 13b Southview Park Marsack Street Reading, Berkshire RG4 5AF United Kingdom Tel: +44 0118 370 2004 Email: info@powertekuk.com Website: https://www.powertekuk.com

For USA sales, support, service and deliveries: Powertek US Inc. 7 Third St. Holbrook, NY 11741 USA Tel: +1 (631) 824-4666 E-mail: info@powertekus.com www.powertekus.com